





Bathroom Equipment









MADE IN ITALY

Quality & Design - Made in Italy	05
WASHBASIN area	07
SHOWER area	09
TOILET area	11
HANDLES	12
SEATS	20
CURTAINS	22
ACCESSORIES	24
MIRRORS	29
Project tips	32
COLOURS	38

W W W . S T Y L A . I T





Quality & Design - Made in Italy

Conceived to meet bathroom safety requirements

Our products are designed to offer high quality stylish bathroom safety solutions for hospitals, healthcare centres and the general public.

The fastening systems conceived make them easy to install; smooth, rounded lines with no sharp edges prevent the accumulation of dirt, simplifying cleaning; products are equipped with anti-theft system for the highest efficiency.

The technopolymer used to make them is a high-quality plastic material which distinguishes all our products and makes them unique in terms of beauty and texture. Crafted and coloured in paste, our technopolymer is very strong, shatterproof and resistant to time and general wear and tear.

The smooth and non-porous surface of our products prevents bacteria from nesting on it. The perfect closure of the fastenings allows easy cleaning with a damp cloth.

The standard and pastel colours have been chosen to enhance these products and make them suitable for use in any context, in attractive, non-invasive shades.

The key characteristics of these products are quality and functionality. To ensure a high quality standard, production and assembling are 100 % made in Italy.

THE PRIDE OF THE PRODUCT

With this spirit, every day our staff create unique products distinguished by high aesthetic content and excellent manufacturing quality.

We make safety aids for the bathroom and the most beautifully designed bathroom accessories, to make the bathroom safe and attractive, and to offer special architectural solutions, sustaining the philosophy of Italian Quality.

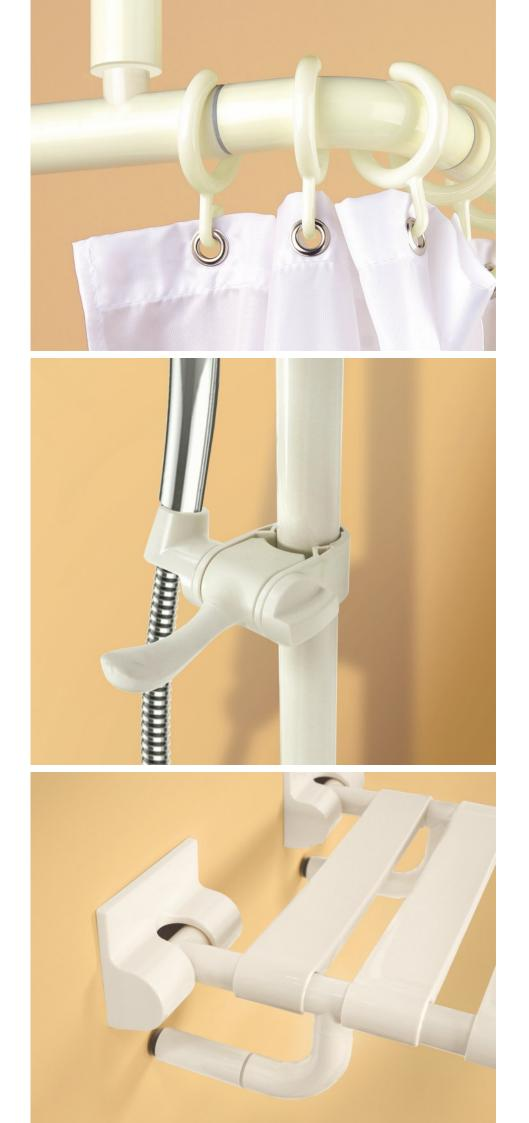




WASHBASIN area







SHOWER area







TOLETarea

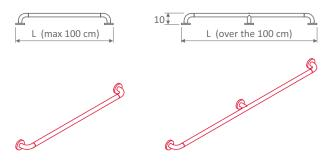




Linear safety handle

Handle made with straight extruded aluminum inner and coated in the finest paste-coloured technopolymer, straight wall supports, fastened to the wall with a flange with flange cover. Diameter 3,2 cm

Cod. MA.D30	L 30 cm	
Cod. MA.D40	L 40 cm	
Cod. MA.D50	L 50 cm	
Cod. MA.D60	L 60 cm	
Cod. MA.D70	L 70 cm	
Cod. MA.D80	L 80 cm	
Cod. MA.D90	L 90 cm	
Cod. MA.D100	L 100 cm	
Cod. MA.D00	Made to measure, per li	near meter






Corner handle

Handle made with straight extruded aluminum inner and coated in the finest paste-coloured technopolymer, straight wall supports, fastened to the wall with a flange with flange cover. Diameter 3,2 cm

Cod. MA.A66 Cod. MA.A76 Cod. MA.A86 Cod. MA.A96		A 76 x B 76 cm B A 86 x B 86 cm B
Cod. MA.A00		Made to measure,










Handle with support

Handle made with straight extruded aluminum inner and coated in the finest paste-coloured technopolymer, straight wall supports, fastened to the wall with a flange with flange cover. For installation right and left. Diameter 3,2 cm





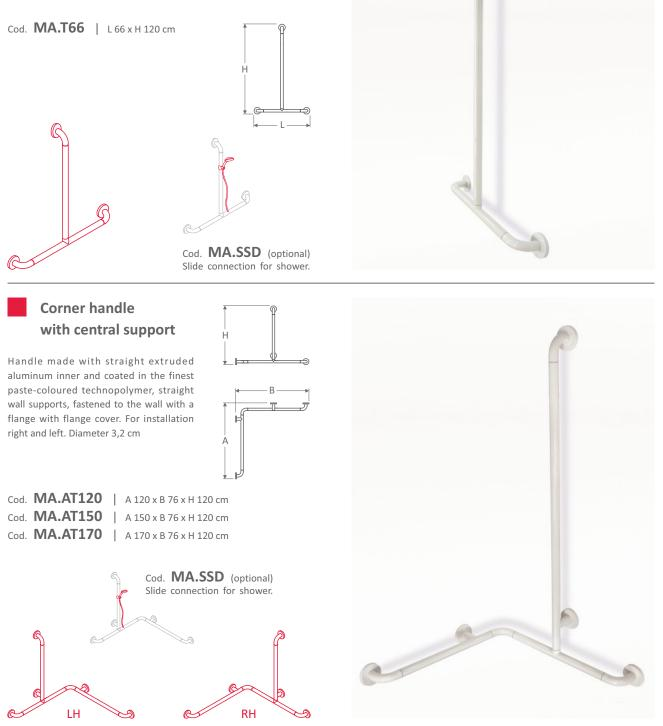






Handle with central support

Handle made with straight extruded aluminum inner and coated in the finest paste-coloured technopolymer, straight wall supports, fastened to the wall with a flange with flange cover. Diameter 3,2 cm

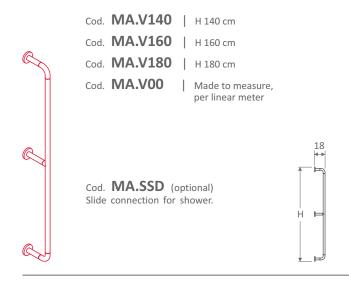






Vertical wall-to-wall handle

Handle made with straight extruded aluminum inner and coated in the finest paste-coloured technopolymer, straight wall supports, fastened to the wall with a flange with flange cover. Diameter 3,2 cm





Vertical floor-to-wall handle

Handle made with straight extruded aluminum inner and coated in the finest paste-coloured technopolymer, straight wall supports, fastened to the wall and to the floor with a flange with flange cover. Diameter 3,2 cm



Cod. **MA.SSD** (optional) Slide connection for shower.

18

H



C

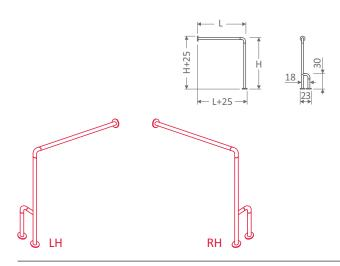




Vertical wall-to-floor reinforced handle

Handle made with straight extruded aluminum inner and coated in the finest paste-coloured technopolymer, straight wall supports, fastened to the wall and to the floor with a flange with flange cover. For installation right and left. Diameter 3,2 cm

Cod. **MA.VP80** | L 80 x H 80 cm

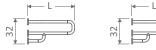




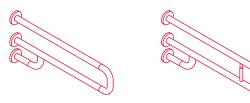
Fixed support handle

Support handle made with straight extruded aluminum inner and coated in the finest paste-coloured technopolymer, fastened to the wall with a flange with flange cover. Diameter 3,2 cm

Without toilet roll holder:	With toilet roll holder:		
Cod. MA.F60	Cod. MA.F60R		L 60 cm
Cod. MA.F70	Cod. MA.F70R		L 70 cm
Cod. MA.F80	Cod. MA.F80R		L 80 cm











MADEINITALY



Tip-up, floor-mounted support handle

Support handle made with straight extruded aluminum inner and coated in the finest paste-coloured technopolymer.

Tips up and down thanks to a clutch, with central reinforcement, fastened to the stand with a stainless steel plate with finest technopolymer plate cover. Diameter 3,2 cm

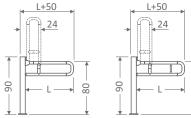
Fixed on stainless steel stand treated with rustproofing and painted with epoxy powders.

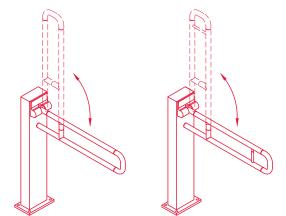
Without toilet roll holder: With toilet roll holder:

Cod.	MA.RP60		Cod.	MA.RP60R	L 60 cm
Cod.	MA.RP70		Cod.	MA.RP70R	L 70 cm
Cod.	MA.RP80	I	Cod.	MA.RP80R	L 80 cm

80









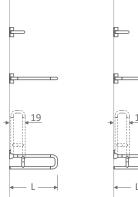


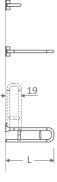


Tip-up support handle

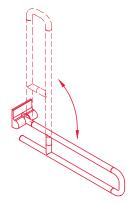
Support handle made with straight extruded aluminum inner and coated in the finest paste-coloured technopolymer. Tips up and down thanks to a clutch, with central reinforcement, fastened to the wall with a stainless steel plate with finest technopolymer plate cover. Diameter 3,2 cm

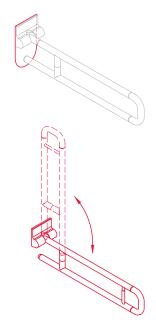
Without toilet roll holder:	With toilet roll holder:		
Cod. MA.R60	Cod. MA.R60R		L 60 cm
Cod. MA.R70	Cod. MA.R70R		L 70 cm
Cod. MA.R80	Cod. MA.R80R		L 80 cm





Cod. **MA.PTR** (optional) Protection plate for plasterboard walls









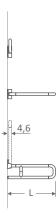


Tip-up, swivel support handle

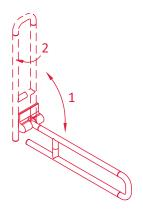
Msupport handle made with straight extruded aluminum inner and coated in the finest paste-coloured technopolymer. Tips up and down thanks to a clutch which swivels left and right, with central reinforcement, fastened to the wall with a stainless steel plate with finest technopolymer plate cover. Diameter 3,2 cm

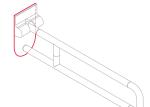
Without toilet roll holder:

Cod.	MA.RG60		L 60 cm
Cod.	MA.RG70	I	L 70 cm
Cod.	MA.RG80		L 80 cm



Cod. **MA.PTR** (optional) Protection plate for plasterboard walls

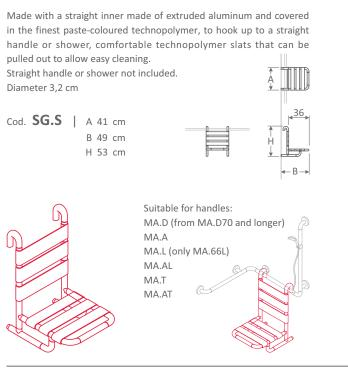








SEATS



Removable shower seat with backrest



Stool

Made with a straight inner made of extruded aluminum and covered in the finest paste-coloured technopolymer, comfortable technopolymer slats that can be pulled out to allow easy cleaning. Diameter 3,2 cm

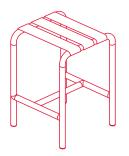
Cod.	SG.T		A	41	cm	
			В	41	cm	
			Н	47	cm	

⊺ H ↓		
	 ^	









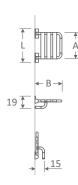
SEATS



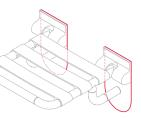
Tip-up shower seat

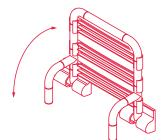
Made with a straight inner made of extruded aluminum and covered in the finest paste-coloured technopolymer, tips up and down thanks to a clutch, fastened to the wall with a stainless-steel plate with plate cover, comfortable technopolymer slats that can be pulled out to allow easy cleaning. Diameter 3,2 cm

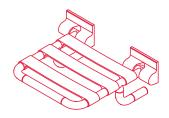
Cod.	SG.R	А	41	cm
		В	41	cm
		L	52	cm



Cod. **MA.PTR** (optional) Protection plate for plasterboard walls












CURTAINS



Straight curtain rail

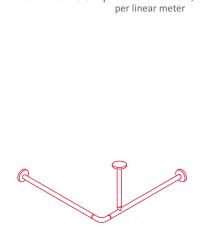
Made with a straight inner made of extruded aluminum and covered in the finest paste-coloured technopolymer, fastened to the wall with a flange with flange cover. Curtain hooks and curtain not included. Diameter 3,2 cm



Two-sided curtain rail

Made with a straight inner made of extruded aluminum and covered in the finest paste-coloured technopolymer, fastened to the wall with a flange with flange cover. Curtain hooks and curtain not included. Diameter 3,2 cm

B



Cod. **TD.D00** | Made to measure,





CURTAINS



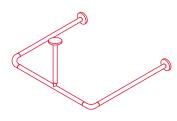
Three-sided curtain rail

Made with a straight inner made of extruded aluminum and covered in the finest paste-coloured technopolymer, fastened to the wall with a flange with flange cover. Curtain hooks and curtain not included. Diameter 3,2 cm



Cod. **TD.U00** | Made to measure, per linear meter



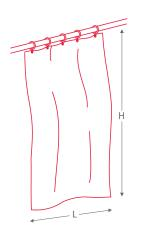






Made of polyester. Complete with curtain hooks. H 200 cm

Cod.	TD.T140	L 140 cm
Cod.	TD.T160	L 160 cm
Cod.	TD.T180	L 180 cm
Cod.	TD.T200	L 200 cm







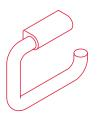
Toilet roll holder

U-shaped toilet roll holder, fastened in place with an invisible double support made of aluminium, made of high-quality technopolymer, antitheft protection, easy to clean, complete with stainless-steel fastenings.

Cod. **AB.R** | A 160 x B 30 x H 122 mm



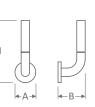


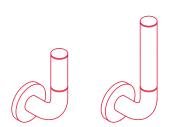


Toilet roll holder with storage

Toilet roll holder with storage for 1 or 2 rolls in cylinder form, made of high-quality technopolymer with steel inner, treated with rustproofing, fastened to the wall with a flange, with flange cover, anti-theft protection, easy to clean, complete with fastenings.

Cod. **AB.RS1** (for 1 roll) | A 79 x B 96 x H 190 mm Cod. **AB.RS2** (for 2 rolls) | A 79 x B 96 x H 290 mm







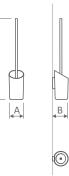




Toilet brush

Toilet brush with self-centring function to guide the brush and hold it in the vertical position, elongated handle with ergonomic grip and interchangeable head, equipped with tank for disinfectant, pull-out container to allow easy cleaning, made of high-quality technopolymer, complete with stainless-steel fastenings.

Cod. **AB.S** | A 110 x B 116 x H 600 mm



Ĥ









Slide connection for shower

Adjustable lift system accessory for hand shower, made of high-quality technopolymer, color white. Suitable for vertical handles diameter 3,2 cm. Hand shower not included.

Cod. MA.SSD



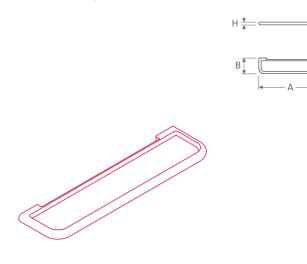




Shelf

Shelf for installation under mirror, with hollow, fastened to the wall with three supports, which can be pulled out to allow easy cleaning, made of high quality technopolymer, anti-theft protection, complete with stainless-steel fastenings.

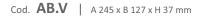
Cod. **AB.M** | A 607 x B 150 x H 26 mm

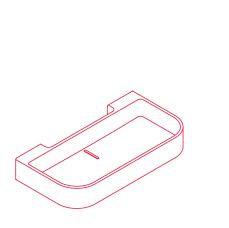




Shower tray

Elongated shower tray with concave base to allow the water to flow out through two drainage slots, fastened to the wall with two supports, extractable to allow easy cleaning, made of high-quality technopolymer, complete with stainless-steel fastenings.











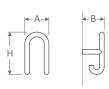





Coat hook

Coat hook with rounded upper end and lower end with two hooks facing inwards, fastened to the wall with an invisible double support made of aluminium, made of high-quality technopolymer, antitheft protection, easy to clean, complete with stainless-steel fastenings.

Cod. **AB.U** | A 93 x B 85 x H 173 x Ø 18 mm



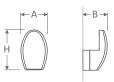




Single coat hook

Rounded coat hook made of high-quality technopolymer, easy to clean, complete with stainless-steel fastenings.

Cod. **AB.G** | A 39 x B 36 x H 60 mm







MIRRORS

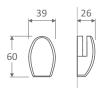


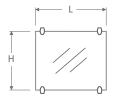
Specchio fisso

Mirror made with 6 mm thick safety glass with polished edge and rounded corners.

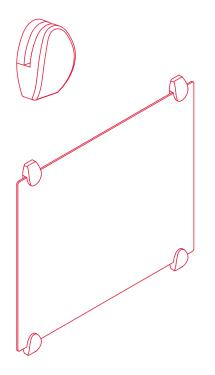
Fastened to the wall with four rounded mirror clips (included) made of high quality technopolymer, easy to clean, complete with stainless-steel fastenings.

		Mirror size:
Cod. SF.6050	I	L 600 x H 500 x thick 6 mm
Cod. SF.00		Made to measure













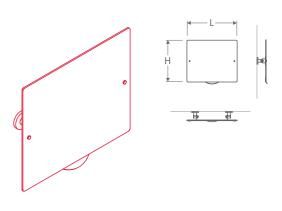
MIRRORS



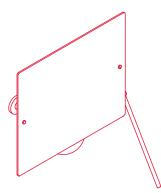
Swivel mirror


Swivel mirror made with ground safety glass with polished edge and rounded corners, adjustable swivel mechanism with clutch, polished stainless-steel handle (optional), supports and profiles made of highquality technopolymer fastened to the wall with a flange with flange cover, complete with fastenings.

Mirror size: Cod. **SN.6050** | L 600 x H 500 x thick 6 mm



Mirror size: Cod. **SN.6050M** | L 600 x H 500 x thick 6 mm Model with elongated handle







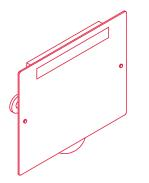
MIRRORS

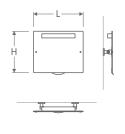


Backlit swivel mirror

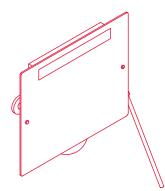
Swivel mirror made with ground safety glass with polished edge and rounded corners, adjustable swivel mechanism with clutch, backlit with LED light with IP44 protection, polished stainless-steel handle (optional), supports and profiles made of high-quality technopolymer, fastened to the wall with a flange with flange cover, complete with fastenings.

Mirror size: Cod. **SN.6050L** | L 600 x H 500 x thick 6 mm





Mirror size: Cod. **SN.6050LM** | L 600 x H 500 x thick 6 mm Model with elongated handle

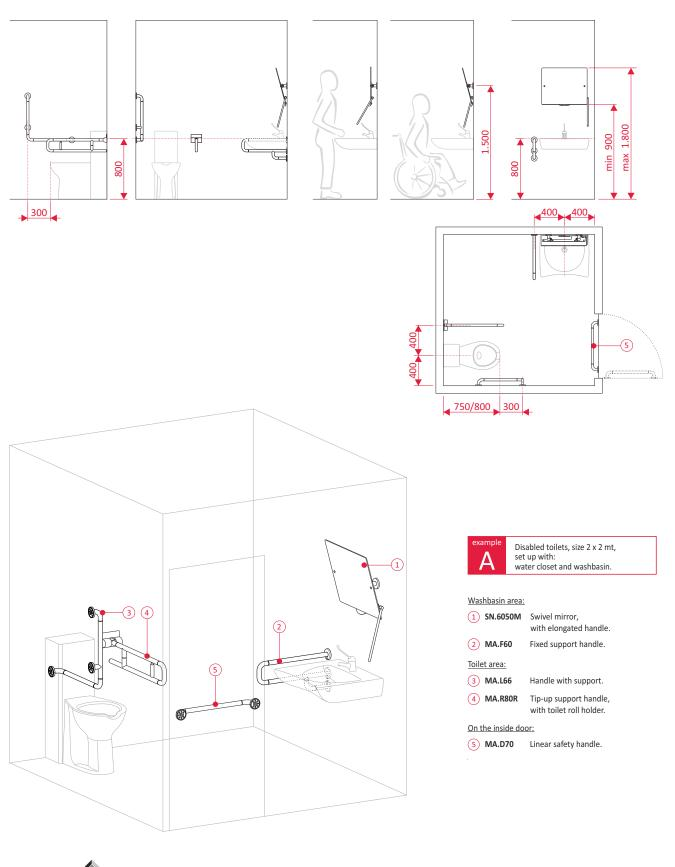




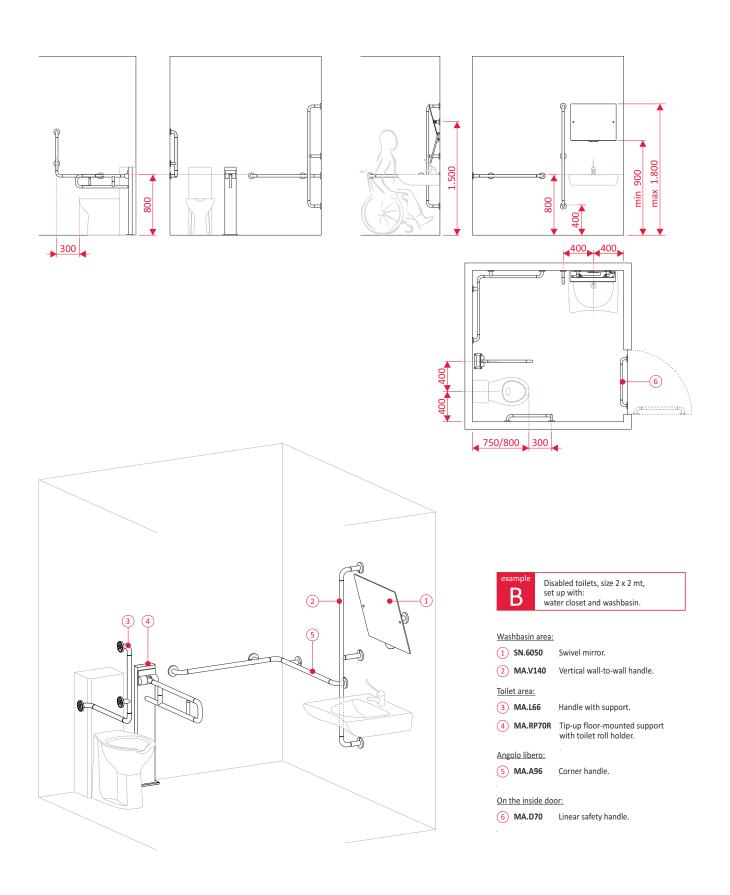




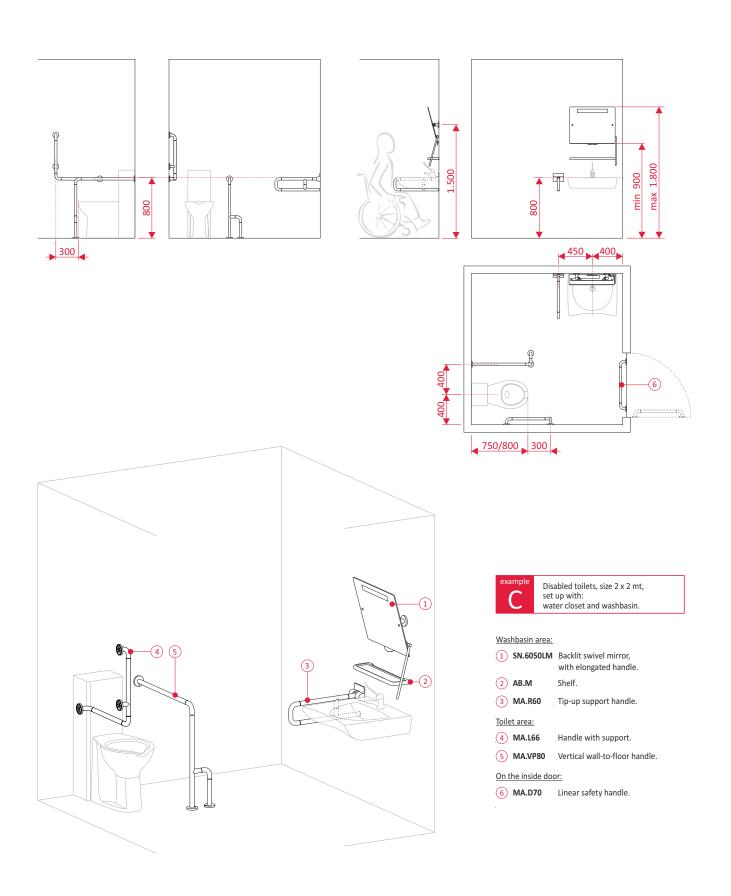
On the following pages we would like to share some design tips for the construction of a disabled toilets according to the current italian design regulations.



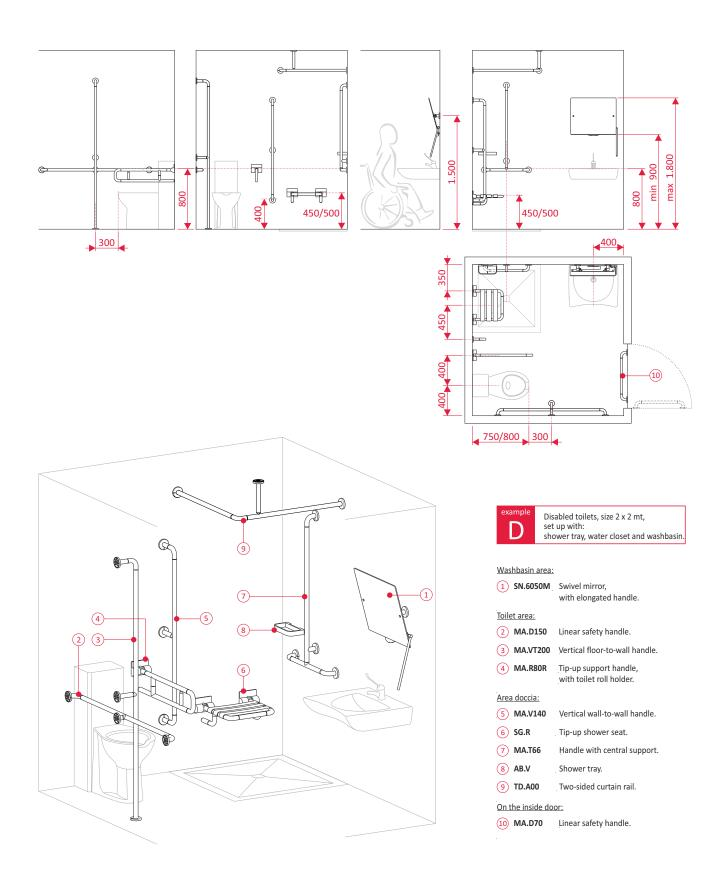




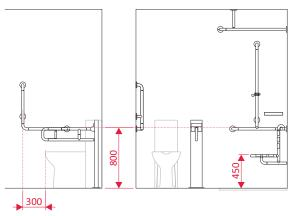


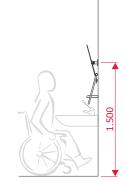


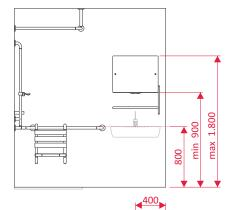


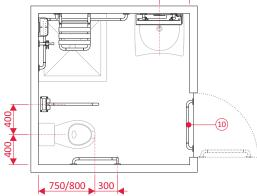


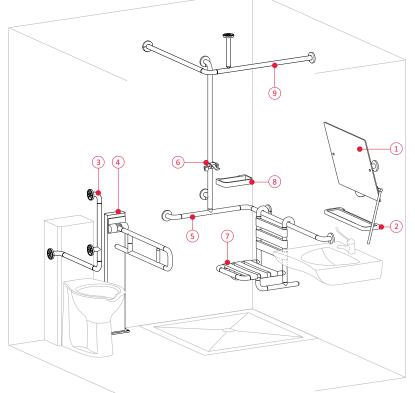














	abled toilets, size 2 x 2 mt, up with:
	ower tray, water closet and washbasin.
Washbasin area:	
\bigcirc	Swivel mirror, with elongated handle.
2 AB.M	Shelf.
Toilet area:	
3 MA.L66	Handle with support.
(4) MA.RP70R	Tip-up floor-mounted support with toilet roll holder.
Area doccia:	
5 MA.AT120	Corner handle with central support.
6 MA.SSD	Slide connection for shower.
7 SG.S	Removable shower seat with backrest
8 AB.V	Shower tray.
9 TD.A00	Two-sided curtain rail.
On the inside door:	
10 MA.D70	Linear safety handle.

COLOURS



01 PURE WHITE

09 SULFUR YELLOW



DLUE SKY

13 GREEN ANISE



ANTHRACITE



المركبة المركب

To be advised on delivery times and minimum quantities on orders, please contact our Sales Office.



The colors in this catalogue are for guidance only, please refer to our color swatch.



Custom colours on request.





issue 2022-02 © Styla S.r.l., 2022 Styla S.r.l. reserves the right to make technical and dimensional changes without notice

STYLA S.r.l.

P. IVA 02825620160 via Enrico Fermi 52/o 24035 Curno (BG) I t a l y ph. +39 035 41.56.329 i n f o @ s t y l a . i t w w w . s t y l a . i t